





< 9-11 November 2010 >

Seasonal Outlook for winter 2010/2011 over Japan

Takayama Hajime
Climate Prediction Division
Japan Meteorological Agency



JMA O

Outline

- 1. Introduction
- 2. Grounds for JMA's seasonal forecast for 2010/2011 winter
 - 2.1 Current Oceanic Condition and ENSO Outlook
 - 2.2 Numerical Prediction
 - 2.3 Long-term trend
- 3. Summary



1. Introduction





Main forecast elements

Probabilities of 3 categories (below, near, above normal) of DJF mean temperature, precipitation, and snowfall (only Sea of Japan side)



(Categories are based on 1971-2000)

Issue date

Around 25th September (revision 25th October)



Geographical subdivisions of Japan





Forecast tools

- Numerical Prediction Model
 - CGCM (TL95L40); Atmosphere-Ocean Couple Model
 - Ensemble size is 51
 - Evaluated by 30-years hindcast
- Statistical Model
 - OCN (Recent 10-years mean) ----- Recent trend





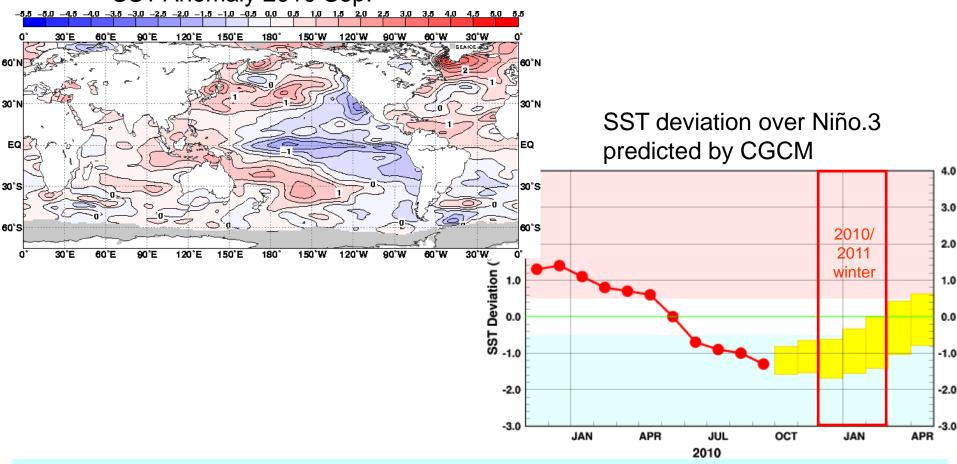
2. Grounds for JMA's seasonal forecast for 2010/2011 winter

- 2.1 Current Oceanic Condition and ENSO Outlook
- 2.2 Numerical Prediction
- 2.3 Long-term trend

Oceanic condition and outlook of ENSO



SST Anomaly 2010 Sep.



- Positive anomalies were found in the western equatorial Pacific, and negative anomalies were found from the eastern part to west of the date line.
- CGCM predicts NINO.3 will be below normal during winter.





2. Grounds for JMA's seasonal forecast for 2010/2011 winter

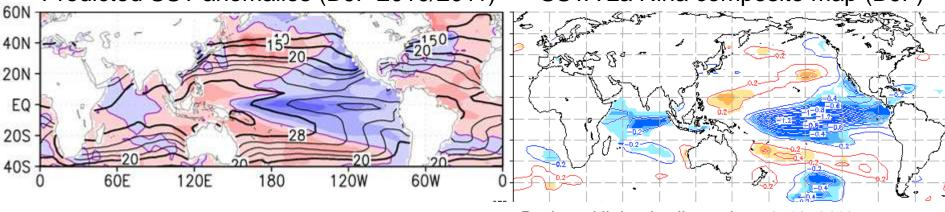
- 2.1 Current Oceanic Condition and ENSO Outlook
- 2.2 Numerical Prediction
- 2.3 Long-term trend

Predicted SST anomalies (DJF)

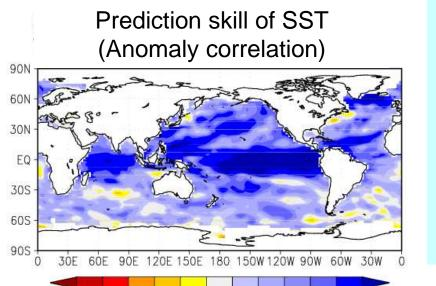




SSTA La Niña composite map (DJF)



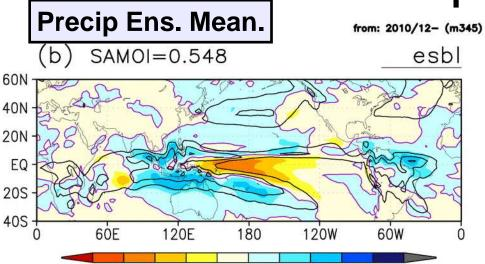
Dark and light shadings show 95%, 90% confidence level based on T-test.



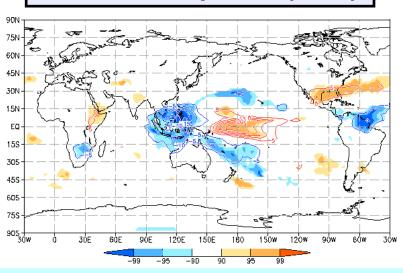
-0.8-0.6-0.5-0.4-0.2-0.1 0.1 0.2 0.4 0.5 0.6 0.8

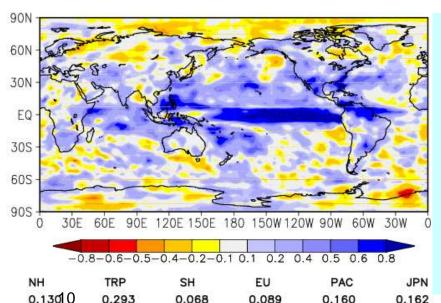
- The SST anomaly pattern predicted by CGCM is similar to that of La Niña events.
- Above normal in the western Pacific and below normal in the central and eastern Pacific.
- Prediction skill of SST above key areas for ENSO is very high.

Precip



La Nina composite (OLR)

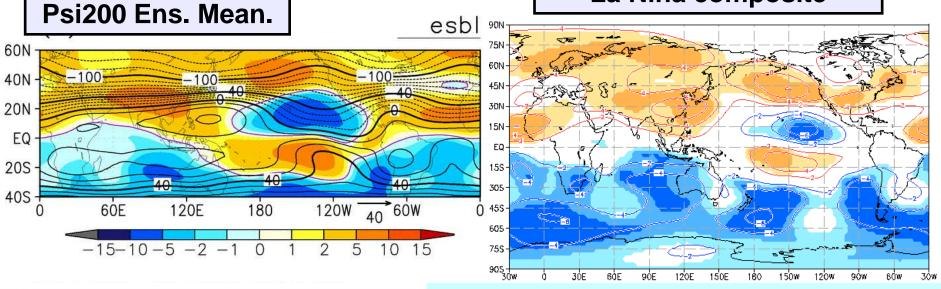


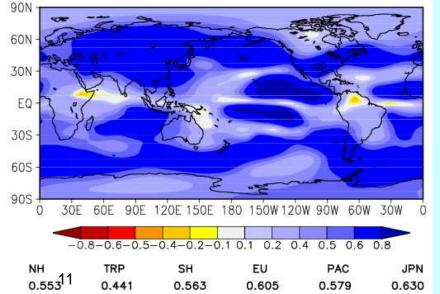


- The anomaly pattern predicted by CGCM is similar to that of La Niña events.
- Above normal around South China Sea and below normal in the central Pacific.
- Prediction skill above key areas is high.

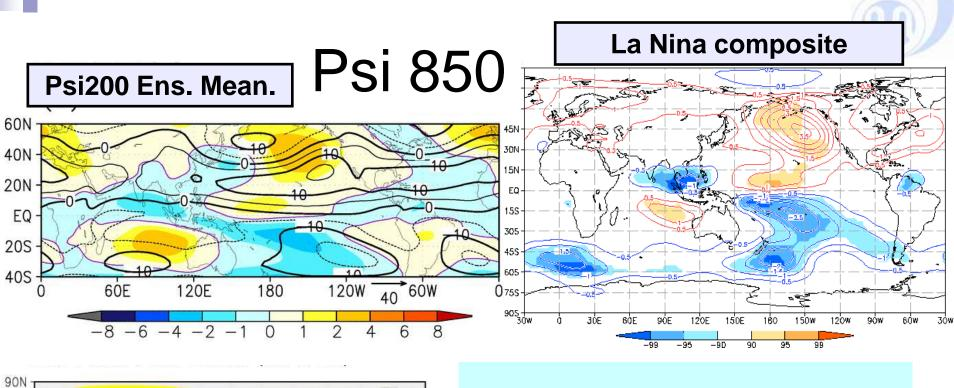
Psi 200

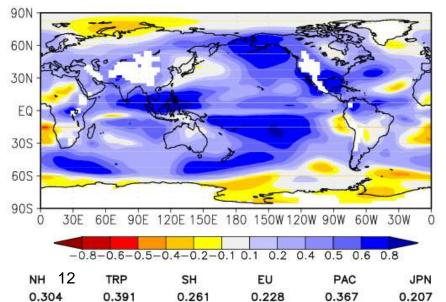
La Nina composite



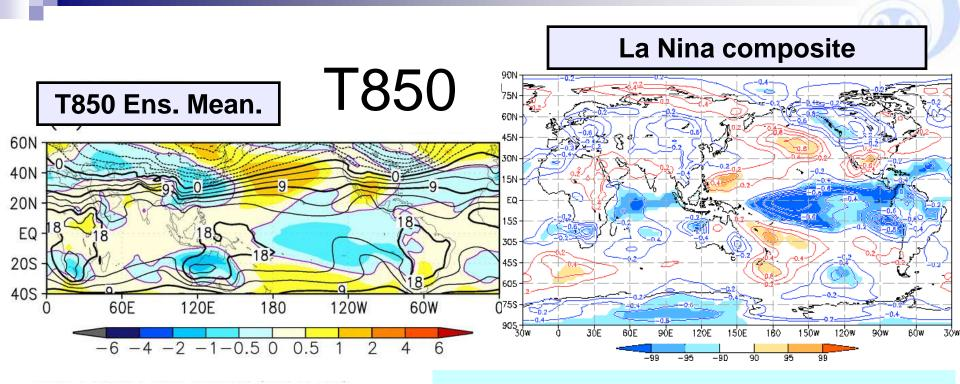


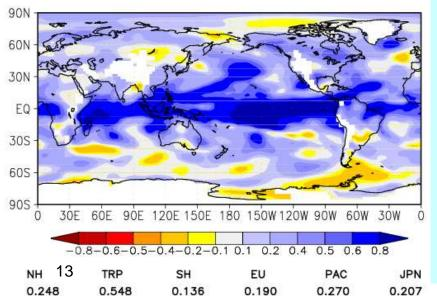
- The anomaly pattern predicted by CGCM is similar to that of La Niña events.
- Anti-cyclonic anomalies from North India to South China indicates the subtropical jet stream shifts northward over China and southward over Japan, suggesting strong winter monsoon activity around Japan.





- The anomaly pattern predicted by CGCM is little different from that of La Niña events.
- Cyclonic anomaly around Japan does not seen in the La Niña composite map.

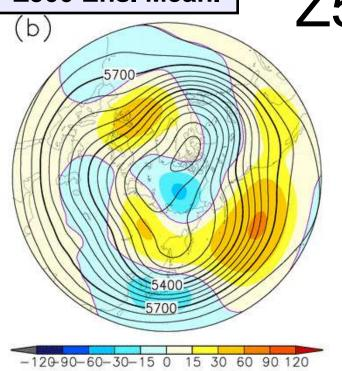


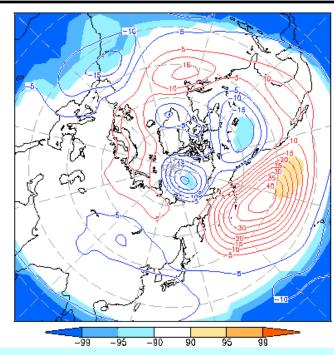


- The predicted anomaly pattern around Japan is similar to that of La Niña events.
- Above normal around Northern Japan and below normal around Western Japan.
- However, the result of hindcast suggests the model does not have enough skill to predict around Japan.

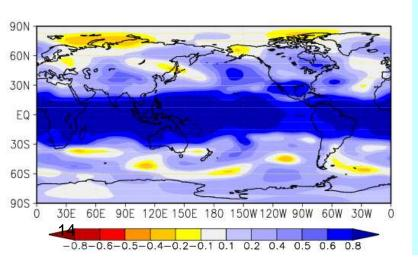
Z500 Ens. Mean. Z500

La Nina composite





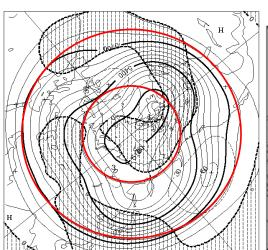
- The anomaly pattern predicted by CGCM is similar to that of La Niña events.
- Below normal around Eastern and Western Japan.
- However, the result of hindcast suggests the model does not have enough skill to predict around Japan.



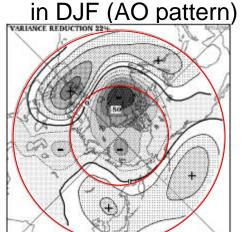
Prediction of the Arctic Oscillation (AO)



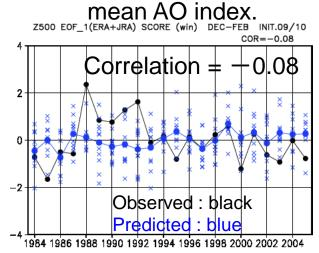
500hPa height (DJF)



EOF1 of 500hPa height

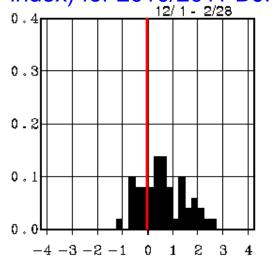


Observed and predicted DJF



- AO is an oscillation in sea-level pressure between the Arctic and the mid-latitudes.
- JMA monitors the AO by 1st component of EOF of 500 hPa height in DJF.

Prediction of EOF1 score (AO index) for 2010/2011 DJF



- Positive (negative) phase of AO tends to cause weak (strong) winter monsoon, and above-normal (below-normal) temperature in Japan.
- Slightly positive phase of the Arctic Oscillation (AO) is predicted by CGCM for this winter.
- However, the result of the ensemble model varies widely among members.







3-month mean	Probabilities of three categories (%)					
temperature	В	N	Α			
Northern Japan	30	24	46			
Eastern Japan	23	33	44			
Western Japan	19	40	41			
Okinawa/Amami	21	26	53			

Okinawa and Amami

B: Below Normal N: Near Normal A: Above Normal (Base period of normal is 1971-2000)

- Area averaged temperature anomalies obtained from the numerical prediction model is above normal whole of Japan.
- However, taking into consideration of the magnitude of the variability of AO-prediction and so on, temperature anomaly should be shifted to the climatological normal.



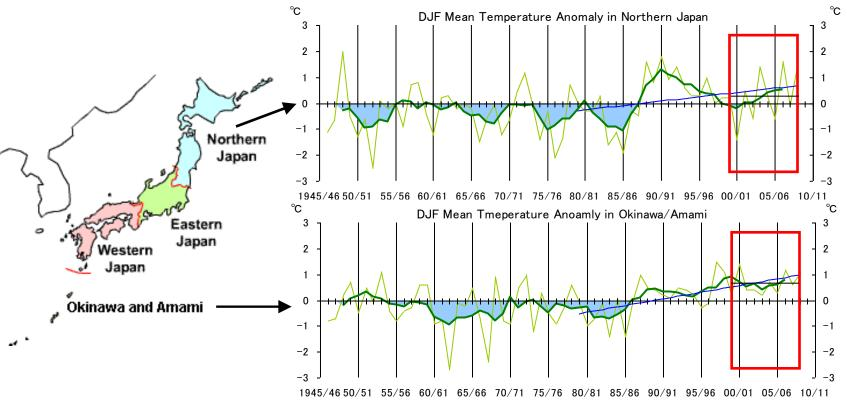


2. Grounds for JMA's seasonal forecast for 2010/2011 winter

- 2.1 Current Oceanic Condition and ENSO Outlook
- 2.2 Numerical Prediction
- 2.3 Long-term trend



DJF mean temperature in Japan



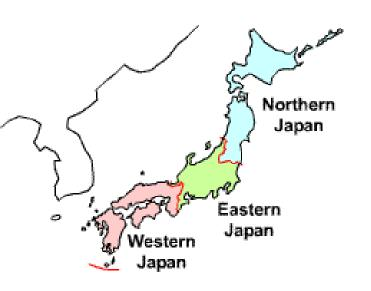
- Long-term upward trends are clearly seen in winter mean temperatures over Okinawa/Amami, especially in recent 30 years.
- In Northern Japan, the winter mean temperature has large year-toyear fluctuations.





OCN: Optimal Climate Normal

Statistical guidance based on the recent 10-years climate



3-month mean	Probabilities of three categories (%)				
temperature	В	B N			
Northern Japan	30	20	50		
Eastern Japan	10	30	60		
Western Japan	10	50	40		
Okinawa/Amami	0	20	80		

Okinawa and Amami

B: Below Normal N: Near Normal A: Above Normal (Base period of normal is 1971-2000)

- In Northern and Eastern Japan, the recent ten-winters-mean temperature is above normal.
- In Okinawa/Amami, it is clearly above normal.
- In Western Japan, it is near or above normal.



3. Summary





Conclusion

- From the numerical prediction, in response to the La Niña condition, 850hPa_temperatures are expected below-normal in the coming winter except for Northern Japan.
- However, considering the numerical prediction guidance, the statistical guidance and so on, it is not likely that temperatures will be lower than normal in any region of Japan.
- Especially in Northern Japan, the coming winter will be warmer than normal from almost predictive outputs, suggesting weak winter monsoon activity around Northern Japan.

Summary of the outlook in 2010/2011 winter

3-month mean		Temperature		Precipitation			Snowfall			
		В	Ν	Α	В	N	Α	В	N	Α
Japan	Sea of Japan side	30:3	20	40	30	: 40	: 30	40	40	20
	Pacific side		: 30		30	: 30	40			
Eastern Japan	Sea of Japan side	30:40:30	40	0 00	30	: 40	: 30	30	40	30
	Pacific side		30	30	: 40	: 30				
Western Japan	Sea of Japan side	30:40:30	0 00	30	: 40	: 30	30	40	30	
	Pacific side		30	: 40	: 30		nem Japan Japan side	To de		
Okinawa and Amami		30:40:30 30:40:30 Sea of Japan Signary Japan Signary Japan Sea of Japa						Northern Ja Pacific si		

B: Below Normal N: Near Normal A: Above Normal (Base period of normal is 1971-2000)

Okinawa and Amami



END